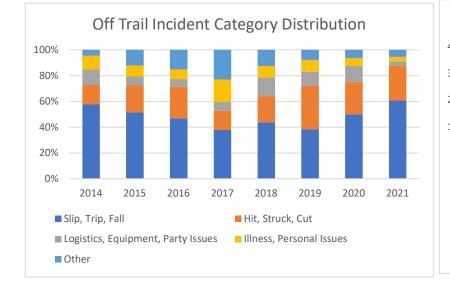
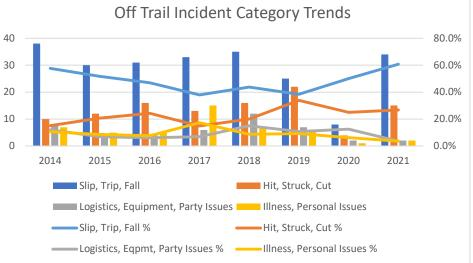
Off Trail Incidents by Category

Canyoning, Climbing, Navigation, Scrambling

Through Sept 2021

	2014	2015	2016	2017	2018	2019	2020	2021
Slip, Trip, Fall	38	30	31	33	35	25	8	34
Hit, Struck, Cut	10	12	16	13	16	22	4	15
Logistics, Equipment, Party Issues	8	4	4	6	12	7	2	2
Illness, Personal Issues	7	5	5	15	7	6	1	2
Other	3	7	10	20	10	5	1	3
Total	66	58	66	87	80	65	16	56
Slip, Trip, Fall %	57.6%	51.7%	47.0%	37.9%	43.8%	38.5%	50.0%	60.7%
Hit, Struck, Cut %	15.2%	20.7%	24.2%	14.9%	20.0%	33.8%	25.0%	26.8%
Logistics, Eqpmt, Party Issues %	12.1%	6.9%	6.1%	6.9%	15.0%	10.8%	12.5%	3.6%
Illness, Personal Issues %	10.6%	8.6%	7.6%	17.2%	8.8%	9.2%	6.3%	3.6%



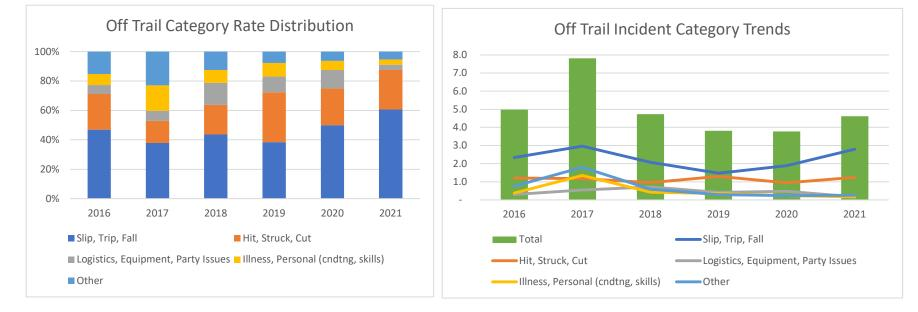


Off Trail Incident Rates by Category

Canyoning, Climbing, Navigation, Scrambling

Through Sept 2021

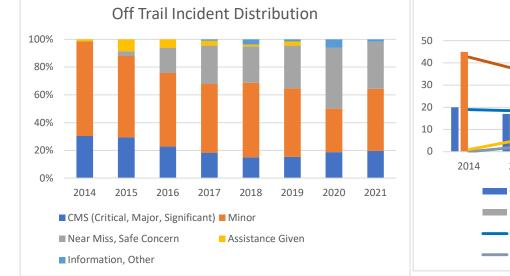
	2016	2017	2018	2019	2020	2021
Slip, Trip, Fall	2.3	3.0	2.1	1.5	1.9	2.8
Hit, Struck, Cut	1.2	1.2	0.9	1.3	0.9	1.2
Logistics, Equipment, Party Issues	0.3	0.5	0.7	0.4	0.5	0.2
Illness, Personal (cndtng, skills)	0.4	1.3	0.4	0.4	0.2	0.2
Other	0.8	1.8	0.6	0.3	0.2	0.2
Total	5.0	7.8	4.7	3.8	3.8	4.6

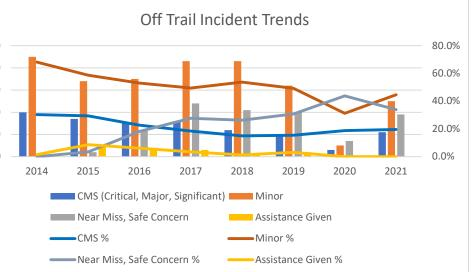


Off Trail Incidents by Severity

```
Through Sept 2021
```

									Grand
	2014	2015	2016	2017	2018	2019	2020	2021	Total
CMS (Critical, Major, Significant)	20	17	15	16	12	10	3	11	154
Minor	45	34	35	43	43	32	5	25	428
Near Miss, Safe Concern	0	2	12	24	21	20	7	19	107
Assistance Given	1	5	4	3	1	2	0	0	23
Information, Other	0	0	0	1	3	1	1	1	7
Total	66	58	66	87	80	65	16	56	719
CMS %	30.3%	29.3%	22.7%	18.4%	15.0%	15.4%	18.8%	19.6%	21.4%
Minor %	68.2%	58.6%	53.0%	49.4%	53.8%	49.2%	31.3%	44.6%	59.5%
Near Miss, Safe Concern %	0.0%	3.4%	18.2%	27.6%	26.3%	30.8%	43.8%	33.9%	14.9%
Assistance Given %	1.5%	8.6%	6.1%	3.4%	1.3%	3.1%	0.0%	0.0%	3.2%
Information, Other %	0.0%	0.0%	0.0%	1.1%	3.8%	1.5%	6.3%	1.8%	1.0%





Off Trail Incident Rates by Severity

```
Through Sept 2021
```

	2016	2017	2018	2019	2020	2021
CMS (Critical, Major, Significant)	1.1	1.4	0.7	0.6	0.7	0.9
Minor	2.6	3.9	2.5	1.9	1.2	2.1
Near Miss, Safe Concern	0.9	2.2	1.2	1.2	1.7	1.6
Assistance Given	0.3	0.3	0.1	0.1	-	-
Information, Other	-	0.1	0.2	0.1	0.2	0.1
Total	5.0	7.8	4.7	3.8	3.8	4.6

